2022-2023 MACC, MSIS, and MFIN Statistics

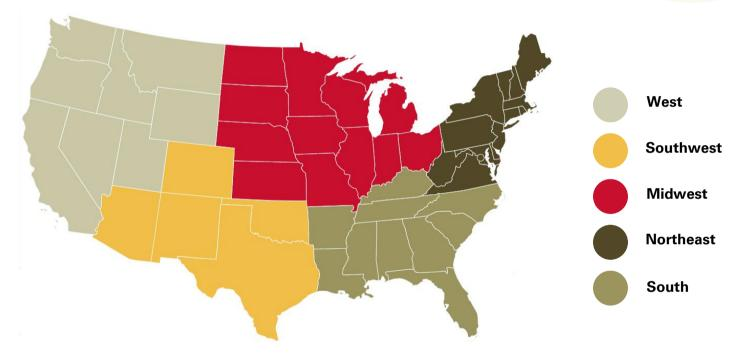


SPECIALTY MASTER'S

100%

CANDIOPMENT RATE

Employment and Salaries By Region



^{**}Stats Included For- Master's of Accounting, Master's of Science and Information Systems, and Master's of Finance

Employment by Region	West	Southwest	Midwest	South
	4%	6%	89%	2%
Salaries Per Region	West	Southwest	Midwest	South
Avg. Salary	\$67,500	\$80,800	\$69,595	\$75,000
High Salary	\$75,000	\$110,000	\$140,000	\$75,000

Specialty Master's Programs

Salaries Reported Summary

	Average Salary	Max Salary	
MACC (Public Accounting)	\$64,555	\$100,000	
MACC (Private Accounting)	\$63,065	\$72,000	
MSIS	\$83,081	\$140,000	
MFIN	\$70,250	\$85,000	

Recent Employers

BerganKDV Brightly Software

Casey's

CliftonLarsonAllen

Compass

Continental Automotive Group

Deloitte

Epic Systems Ernst & Young

FORVIS

Gardiner & Company

Global Atlantic Financial Group

GuideOne Insurance

Hilton Worldwide Hogan & Hansen

John Deere

KPMG

MidAmerican Energy

Molex

Myers & Stauffer

Netsmart

New Covenant Trust

Company

Office of the State Auditor,

MN

Olsen, Muhlbauer and Co. OmniVista Solutions Inc

Principal Financial

PwC

RSM

RSM US LLP Silk solutions

The Waldinger Corporation

Tim Wheeler CPA

UHY LLP

Verizon

Werner Enterprises

Woodgrain

Workiva

Professional Master's of Business Administration

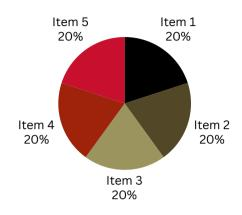
Ranks #1

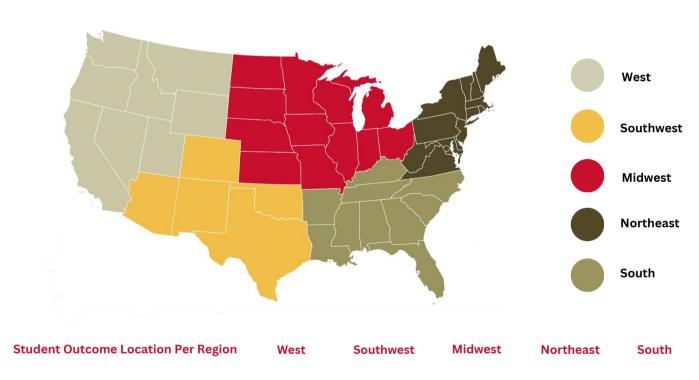
PMBA Program in Des

Moines Area 5 Years in

a Row!

Employment By Industry





Recent Employers